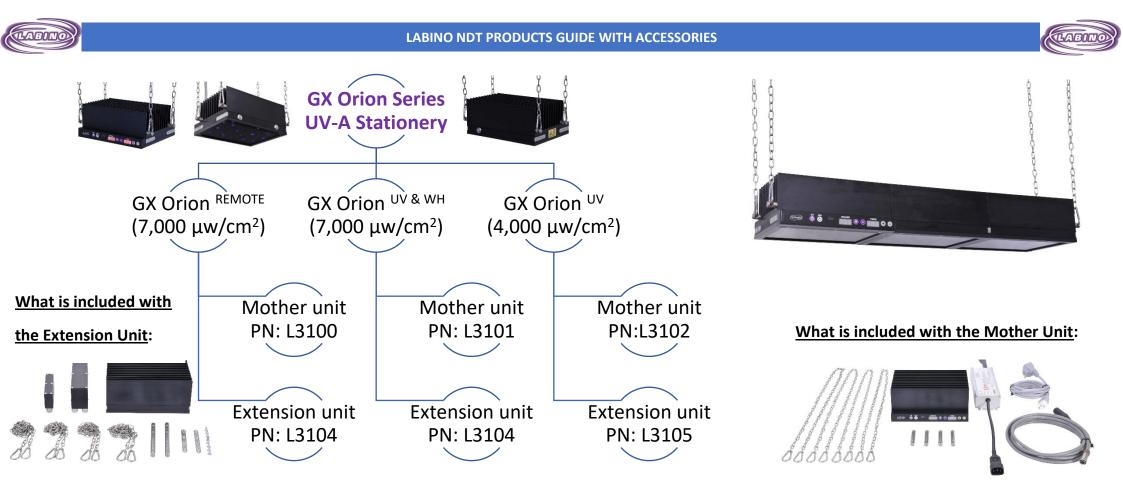


LABINO NDT PRODUCTS GUIDE WITH ACCESSORIES



	Part	GX	BB 2.0	BB 2.0	MB 3.0	MB 3.0	UVG3 2.0	UVG5 2.0	Apollo
Accessories:	Number	Orion	Mains	Battery	Mains	Battery	Series	Series	Meter
UVG GOOSENECK ARM	A532						•		
MB GOOSENECK ARM	A533					•			
	A504								
MB BELT HOLSTER	A504					•			
UVG RUBBER BUMPER	F107						•		
FLEXIBLE ARM	A536, A538, A541		•	•	•	•			
FRICTION ARM	A530		•	•	•	•			
OLYMPOS	A542		•	•	•	•	•		
OLTWIPOS	AJ42				-				
MB RUBBER BUMPER	F111				•	•			
FOOT PEDAL	A605 or A603	٠							
POWER BUTTON	A606 or A604	•							
CABLE WINDER	F175		•						
	F1/3		•						
MOUNTING YOKE	F800 & F801		•	•					
UV VISOR	S400	•	•	•	•	•	•		
	A 604	_	_	-	_				
MAGNET FOR PSU HOLDER	A601	•	٠	•	•				
THUMB SCREWS	F105					•			



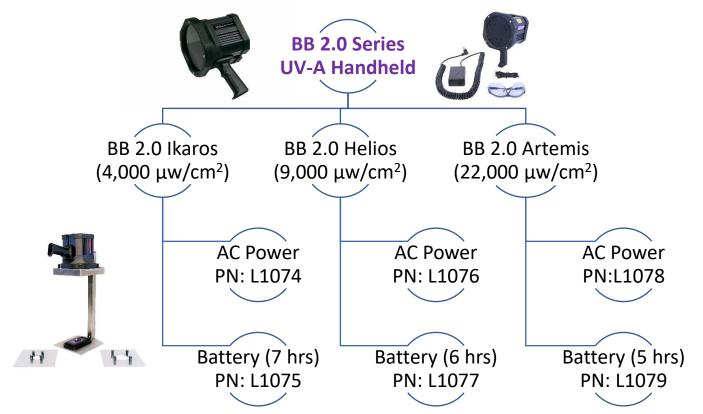
ACCESSORY PRODUCT PICTURE	PRODUCT DESCRIPTION	PRODUCT PART NUMBERS		
	FOOT PEDAL – See attached data sheet	A605 or A603 - Foot Pedal for GX Series		
	POWER BUTTON – See attached data sheet	A606 or A604 - Power Button for GX Series		

MODEL COMPLIANCE:	L3100	COMPLIES WITH	L3102	COMPLIES WITH	COMPLIES WITH	COMPLIES WITH
	L3101	ASTM E3022-2018		Rolls-Royce RRES 90061	Airbus AITM6-1001	USAF
	L3102	Standard		Specification	Testing Method	Requirements



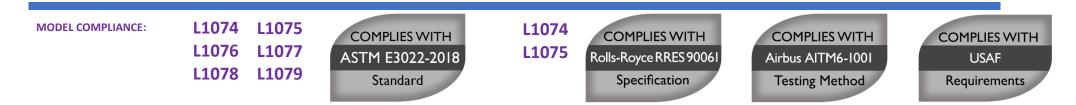
LABINO NDT PRODUCTS GUIDE WITH ACCESSORIES







ACCESSORY PRODUCT PICTURE	PRODUCT DESCRIPTION	PRODUCT PART NUMBERS
	FLEXIBLE ARM – This accessory can be mounted on a wall or other hard surface via screw holes on the black plate. The black plate also has a pocket for the power supply unit. It can be used to hold either the BB Series lights or the MB Series lights. Both the battery or mains versions of the BB Series (all models) can be mounted on a flexible arm but a handle adaptor is needed (F146). They are mounted via a round pin.	A536 - Flexible Arm for BB Series Units (Mains & Battery) – includes Handle Adaptor for BB Series (F146)





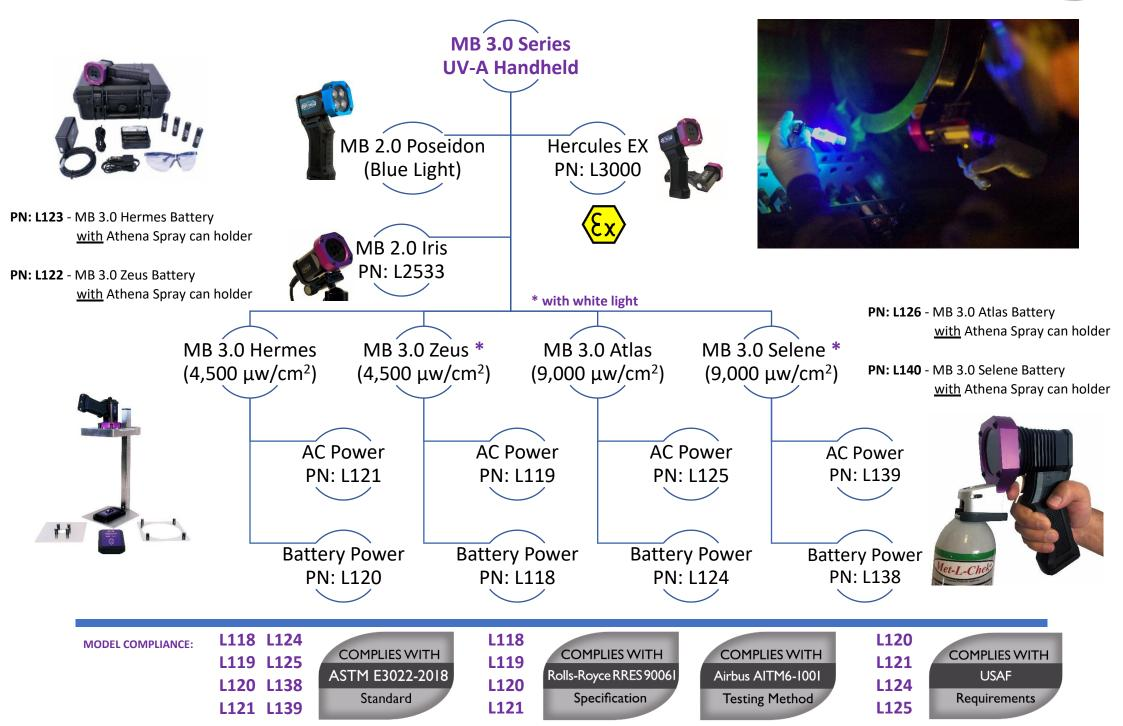


	FRICTION ARM – This accessory can be used to hold all Labino handheld lights, BB Series, MB Series, UVG Series, MPXL lights. It comes with two clamps, one to mount the light one and one to mount on a bench or other hard surface. A tripod is also included that can replace the lower clamp.	A530 - Friction Arm for BB Series and MB Series
	CABLE WINDER – This cable winder can be mounted on the ceiling or a wall. It is used to hold the BB Series Mains models. The extended cable length is 31 ft or 9.5 meters.	F175 – Cable Winder for BB Mains
BigBeam ""LED	MOUNTING YOKE – The yoke, brackets and screws below can be used to mount a BB Series light or any MPXL light on a wall or wood surface.	F800 & F801 – Mounting yoke with brackets and screws











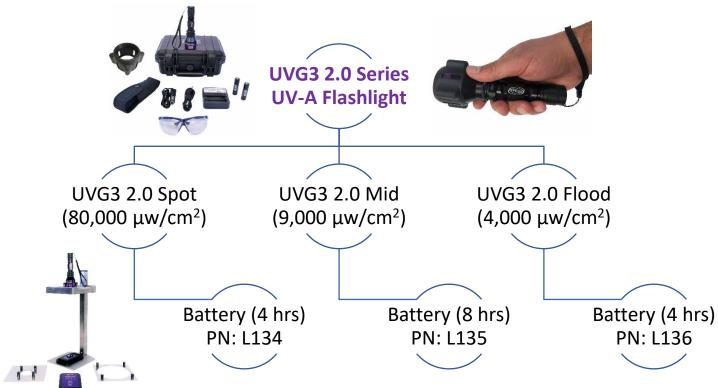


ACCESSORY PRODUCT PICTURE	PRODUCT DESCRIPTION	PRODUCT PART NUMBERS
	ATHENA SPRAY CAN HOLDER – Athena can be used to	A501 – Athena spray can holder only (if you
	hold all types of aerosol cans. It has a trigger and a	already have a MB 3.0 Series). Part numbers for
	mechanism to allow spraying of chemicals while	factory installed MB 3.0 Series with Athena are
Market B	irradiating the UV. Especially useful in yoke inspections.	listed on the previous page.
	MB VARIABLE GOOSENECK ARM – The MB arm has a	A533 – MB Variable Gooseneck Arm
P	clamp at the lower part that mounts on a bench or a hard	
	surface and a screw at the top especially designed to fit	
	the MB series lights. The heavy-duty snake shape body	
	allows the user to form any angle required to keep the	
	MB facing a specific position.	
T1	MB BELT HOLSTER – This accessory fits all MB Series	A504 – MB Belt holster
	Battery units such as MB 3.0 Zeus, MB 3.0 Hermes and	
Tiere contra	the Hercules. It has a pocket on the site to fit extra	
	batteries. You can secure it on your regular belt.	
	FLEXIBLE ARM – This accessory can be mounted on a wall	A538 - Flexible Arm for MB Series Mains Units
	or other hard surface via screw holes on the black plate.	A541 - Flexible Arm for MB Series Battery Units
	The black plate also has a pocket for the power supply	
	unit. It can be used to hold either the BB Series lights or	
	the MB Series lights. Only the MB Series mains models	
V	are mounted on a flexible arm, via a squared ½ inch pin.	
	FRICTION ARM – This accessory can be used to hold all	A530 - Friction Arm for BB Series and MB Series
	Labino handheld lights, BB Series, MB Series, UVG Series.	e 7,
T T	It comes with two clamps, one to mount the light one	Ϊ, Ϊ
<u> </u>	and one to mount on a bench or other hard surface. A	×.
Y	tripod is also included that can replace the lower clamp.	
	MB RUBBER BUMPER – The Rubber Bumper for the MB	F111 – Rubber Bumper for MB Series
	Series is mounted around the front bezel and protects	
	the light from drops. It is penetrant resistant.	
	THUMB SCREWS – Allows the battery compartment to	F105 – Thumb screws for MB Series (Battery)
	open without a tool. Especially useful if a user is working	
	on the field and has no tools available.	

MODEL COMPLIANCE:	L118 L124	COMPLIES WITH	L118	COMPLIES WITH	COMPLIES WITH	L120	COMPLIES WITH
	L119 L125	ASTM E3022-2018	L119	Rolls-Royce RRES 90061	Airbus AITM6-1001	L121	USAF
	L120 L138	Standard	L120	Specification	Testing Method	L124	Requirements
	L121 L139		L121		U U	L125	







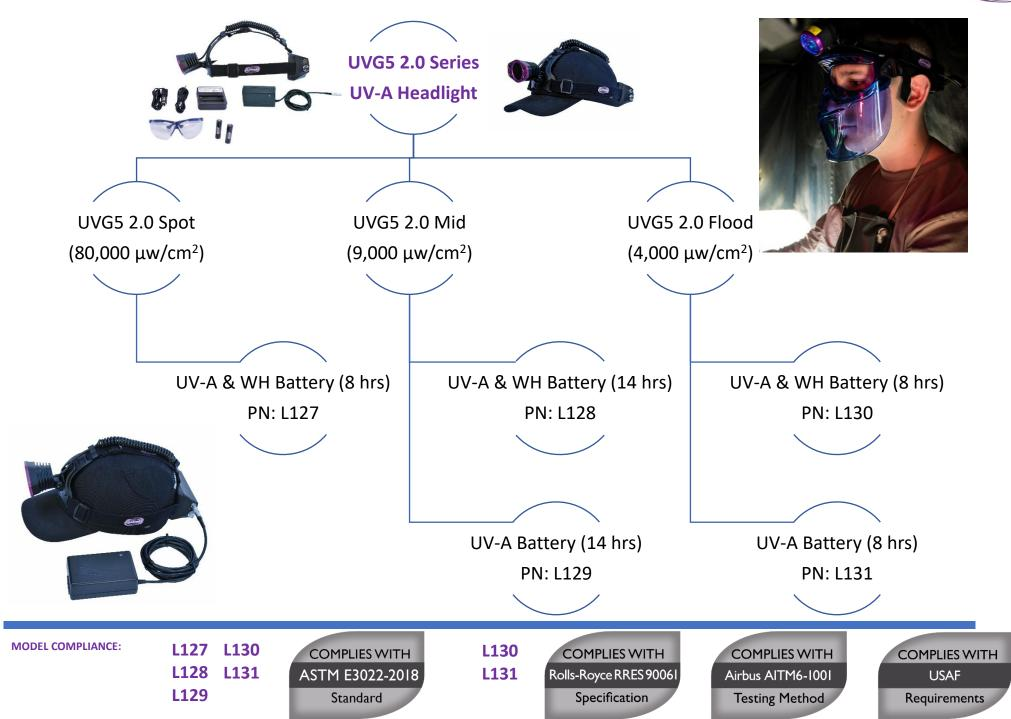


ACCESSORY PRODUCT PICTURE		PRODUCT DESCRIPTION			PRODUC	T PART NUMBERS	
		UVG VARIABLE GOOSENECK ARM – The UVG arm has a clamp at the lower part that mounts on a bench or a hard surface and a clamp at the top especially designed to fit the UVG series torches. The snake shape body allows the user to form any angle required to keep the torch fixed on a specific position.			A532 – L	JVG Variable Gooseneck Arn	n
		UVG RUBBER BUMPER – The Series is mounted around th protects the light from drops penetrant resistant.	e front round l	bezel and	F107 – R	ubber Bumper for UVG Serie	25
MODEL COMPLIANCE:	L134 L135 L136	COMPLIES WITH ASTM E3022-2018 Standard	L136	COMPLIES W Rolls-Royce RRE Specificatio	S 90061	COMPLIES WITH Airbus AITM6-1001 Testing Method	COMPLIES W USAF Requirement



LABINO NDT PRODUCTS GUIDE WITH ACCESSORIES















MEASUREMENT AND SAFETY ACCESSORIES:

ACCESSORY PRODUCT PICTURE	PRODUCT DESCRIPTION	PRODUCT PART NUMBERS
	OLYMPOS – Olympos measurement stand is a tool created to help NDT Technicians that claim compliance with any of the following standards: E3022-18, Rolls- Royce RRES 90061, Airbus AITM-1001, to stay in compliance, by conducting regular measurement checks on their lights at 15 inches (38 cm). The Olympos measurement stand comes in 4 pieces, a stand that has a scale on the side and 3 different plates as above that all fit the various handheld lights manufactured by Labino. The small plate fits the UVG Series, the medium plate fits the MB Series and the large scale fits the BB Series.	A542 - Olympos Measurement Stand for Apollo 2.0
	UV BLOCK VISOR – Offers maximum possible protection from UV light.	S400 – UV Block Visor
	MAGNET FOR PSU HOLDER – The magnet mounts on the PSU holder and keeps the cables on a steel surface conveniently away from the actual inspection area.	A601 – Magnet for PSU holder

	LABINO NDT PRODUCTS GI	UIDE WITH ACCESSORIES	
		IT (PN: K001) JV-A lights:	
MB 3.0 Zeus - L122	UVG3 2.0 Midlight - L135	UVG5 2.0 Midlight - L128	Apollo 2.0 UV & WH meter - PN: M505
Net-L-Cheb			
	aced with other models within the same series		
	cians should instead ask for K002: MB 2.0 Herm UVG3 2.0 Midlight (PN: L135) stays the same.	ies with Athena (PN: L2531), UVG5 2.0 Midlig	ht UV-A headlight (PN: L129),
MODEL COMPLIANCE: COMPLIES ASTM E302		OMPLIES WITH bus AITM6-1001 USAF	COMPLIES WITH ISO 3059-12

Testing Method

Requirements

Standard

Specification

Standard